

### **BIONIQ SQUARE ADJUSTABLE TRIMLESS**

A35530	-	-	-	-
base number	Finishes	Finishes	Ceiling	Reflector

1.To build a product code in our configurator select the specify button on the base model # product page

2. To build a manual product code on this datasheet choose from the options listed below in blue font and add the suffix to the base model #

#### **GENERAL**

Series: Bioniq	
Subseries: Bioniq Square Adjustable	
Brand: Prolicht	
Division: Architectural	
Mounting Type: Trimless	
Mounting Location: Ceiling	
Subcategory: Downlight	

Mounting Type: Trimless  Mounting Location: Ceiling  Subcategory: Downlight  PHYSICAL  Shape: Square  Length (mm): 106  Length (in): 4 $\frac{3}{1_{16}}$ Width (mm): 106  Width (in): 4 $\frac{3}{1_{16}}$ Height (mm): 134  Height (in): 5 $\frac{1}{4}$ Ceiling Thickness (mm): 10 / 12.5 / 15 / 25  Ceiling Thickness (in): 3/8 or 1/2 or 9/16 or 1  Min. Recessing Depth (mm): 150  Min. Recessing Depth (in): 5 $\frac{7}{8}$ Light Distribution: Adjustable / Downlight  Weight (kg): 0.64
Subcategory: Downlight  PHYSICAL  Shape: Square  Length (mm): 106  Length (in): $4\frac{3}{1_{15}}$ Width (mm): 106  Width (in): $4\frac{3}{1_{15}}$ Width (in): $4\frac{3}{1_{15}}$ Height (mm): 134  Height (in): $5\frac{1}{1_4}$ Ceiling Thickness (mm): $10 / 12.5 / 15 / 25$ Ceiling Thickness (in): $3/8$ or $1/2$ or $9/16$ or $1$ Min. Recessing Depth (mm): $150$ Min. Recessing Depth (in): $5\frac{7}{8}$ Light Distribution: Adjustable / Downlight
PHYSICAL Shape: Square Length (mm): 106 Length (in): $4\frac{3}{1_{16}}$ Width (mm): 106 Width (in): $4\frac{3}{1_{16}}$ Height (mm): 134 Height (in): $5\frac{1}{1_4}$ Ceiling Thickness (mm): $10 / 12.5 / 15 / 25$ Ceiling Thickness (in): $3/8$ or $1/2$ or $9/16$ or $1$ Min. Recessing Depth (mm): $150$ Min. Recessing Depth (in): $5\frac{7}{8}$ Light Distribution: Adjustable / Downlight
Shape: Square  Length (mm): 106  Length (in): $4\frac{3}{16}$ Width (mm): 106  Width (in): $4\frac{3}{16}$ Height (mn): 134  Height (in): $5\frac{1}{4}$ Ceiling Thickness (mm): $10 / 12.5 / 15 / 25$ Ceiling Thickness (in): $3/8$ or $1/2$ or $9/16$ or $1$ Min. Recessing Depth (mn): $150$ Min. Recessing Depth (in): $5\frac{7}{8}$ Light Distribution: Adjustable / Downlight
Length (mm): $106$ Length (in): $4\frac{3}{16}$ Width (mm): $106$ Width (in): $4\frac{3}{16}$ Height (in): $3\frac{3}{16}$ Height (in): $3\frac{1}{16}$ Height (in): $3\frac{1}{16}$ Ceiling Thickness (mm): $3\frac{1}{16}$ Ceiling Thickness (in): $3\frac{1}{16}$ Or $3\frac{1}{16}$ Min. Recessing Depth (mn): $3\frac{1}{16}$ Light Distribution: Adjustable / Downlight
Length (in): $4\sqrt[3]{}_{16}$ Width (mm): 106 Width (in): $4\sqrt[3]{}_{16}$ Height (mm): 134 Height (in): $5\sqrt[1]{}_4$ Ceiling Thickness (mm): $10/12.5/15/25$ Ceiling Thickness (in): $3/8$ or $1/2$ or $9/16$ or $1$ Min. Recessing Depth (mm): $150$ Min. Recessing Depth (in): $5\sqrt[7]{}_8$ Light Distribution: Adjustable / Downlight
Width (mm): 106 Width (in): $4\frac{7}{1_{16}}$ Height (mm): 134 Height (in): $5\frac{1}{4}$ Ceilling Thickness (mm): $10/12.5/15/25$ Ceilling Thickness (in): $3/8$ or $1/2$ or $9/16$ or $1$ Min. Recessing Depth (mm): $150$ Min. Recessing Depth (in): $5\frac{7}{8}$ Light Distribution: Adjustable / Downlight
Width (in): $4\frac{3}{1_{16}}$ Height (mm): 134 Height (in): $5\frac{1}{4}$ Ceiling Thickness (mm): $10/12.5/15/25$ Ceiling Thickness (in): $3/8$ or $1/2$ or $9/16$ or $1$ Min. Recessing Depth (mm): $150$ Min. Recessing Depth (in): $5\frac{7}{8}$ Light Distribution: Adjustable / Downlight
Height (mm): 134  Height (in): $5\frac{1}{4}$ Ceiling Thickness (mm): $10 / 12.5 / 15 / 25$ Ceiling Thickness (in): $3/8$ or $1/2$ or $9/16$ or $1$ Min. Recessing Depth (mm): $150$ Min. Recessing Depth (in): $5\frac{7}{8}$ Light Distribution: Adjustable / Downlight
Height (in): $5\frac{7}{4}$ Ceiling Thickness (mm): $10 / 12.5 / 15 / 25$ Ceiling Thickness (in): $3/8$ or $1/2$ or $9/16$ or $1$ Min. Recessing Depth (mm): $150$ Min. Recessing Depth (in): $5\frac{7}{8}$ Light Distribution: Adjustable / Downlight
Ceiling Thickness (mm): $10 / 12.5 / 15 / 25$ Ceiling Thickness (in): $3/8$ or $1/2$ or $9/16$ or $1$ Min. Recessing Depth (mm): $150$ Min. Recessing Depth (in): $5\frac{7}{8}$ Light Distribution: Adjustable / Downlight
Ceiling Thickness (in): $3/8$ or $1/2$ or $9/16$ or $1$ Min. Recessing Depth (mm): $150$ Min. Recessing Depth (in): $5\frac{7}{8}$ Light Distribution: Adjustable / Downlight
Min. Recessing Depth (mm): 150 Min. Recessing Depth (in): $5\frac{7}{8}$ Light Distribution: Adjustable / Downlight
Min. Recessing Depth (in): $5\frac{7}{8}$ Light Distribution: Adjustable / Downlight
Light Distribution: Adjustable / Downlight
Weight (kg): 0.64
weight (kg): 0.64
Weight (lbs): 1.41
Fixture Finish: SSR / BKV / CWI / CRY / HAB / LAG / UFT / ITA / RUA / RUR /

MIC/FTG/MYG/TWT/LOD/PUS/FRO/FUP/KIA/POP/BLS/SPG/ MEY/GOH/GUM/CHC/COM/ABZ/JAG/OBR/MOS/ROR

Cut-out Measurements: 120mm / 4 3/4" x 120mm / 4 3/4"

## Upon Request: Unique Ceiling Thickness

Fixture Material: Aluminum Die Cast

ELECTRICAL
Lamp Type: LED (Zhaga Standard)
Input Wattage (W): 16.5
Total Output Wattage (W): 14.7
Dimming: Dali Dimming
Driver Included: No
Driver Location: Recessed Housing
Driver Type: Constant Current - 120Vac
Driver Class: Class 2
Housing: See Components
Input Voltage (V): 120
Constant Current (MA): 350
LED
Number of LEDs: 1

riousing. See components
Input Voltage (V): 120
Constant Current (MA): 350
LED
Number of LEDs: 1
Max. Delivered Lumen (lm): 770
Nominal Lumen (lm): 1140
CRI: >90 CRI
Lamp Life (hrs): 50000
Upon Request: RGB-W Tunable White Special Color Temperature Special LED
OPTICAL

# Upon Request: Special Beam Angles RATINGS AND CERTIFICATIONS

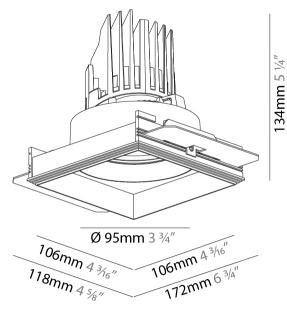
Adjustability: Rotational 355°; Tilt 30°

Reflector°: 20 / 40 / 60

Entified By: Cettified for North American Standards.ww.zaneen.com

PROJECT	
TYPE	
SPECIFIER	
QUANTITY	
DATE	









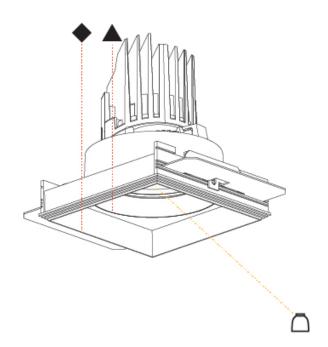
Page 1/8



## **BIONIQ SQUARE ADJUSTABLE TRIMLESS**

A35530-

ROJECT
YPE
PECIFIER
UANTITY
ATE







## **BIONIQ SQUARE ADJUSTABLE COMFORT**

**TRIMLESS** 

A35531					
base number	Finishes	Finishes	Finishes	Ceiling	Reflector
	(Diamond)	(Triangle)	(Circle)	Thickness	Options

- 1.To build a product code in our configurator select the specify button on the base model # product page
- 2. To build a manual product code on this datasheet choose from the options listed below in blue font and add the suffix to the base model #

#### **GENERAL**

Series: Bioniq	
Subseries: Bioniq Square Adjustable Comfort	
Brand: Prolicht	
Division: Architectural	
Mounting Type: Trimless	
Mounting Location: Ceiling	
Colorate and Decombolis	

Mounting Location: Ceiling
Subcategory: Downlight
PHYSICAL
Shape: Square
Length (mm): 106
Length (in): 4 <sup>3</sup> / <sub>16</sub>
Width (mm): 106
Width (in): 4 <sup>3</sup> / <sub>16</sub>
Height (mm): 134
Height (in): 5 1/4
Ceiling Thickness (mm): 10 / 12.5 / 15 / 25
Ceiling Thickness (in): 3/8 or 1/2 or 9/16 or 1
Min. Recessing Depth (mm): 150
Min. Recessing Depth (in): $5\frac{7}{8}$
Light Distribution: Adjustable / Downlight
Weight (kg): 0.704
Weight (lbs): 1.55

Fixture Finish: SSR / BKV / CWI / CRY / HAB / LAG / UFT / ITA / RUA / RUR /  ${\tt MIC/FTG/MYG/TWT/LOD/PUS/FRO/FUP/KIA/POP/BLS/SPG/}$ MEY / GOH / GUM / CHC / COM / ABZ / JAG / OBR / MOS / ROR

Fixture Material: Aluminum Die Cast

Cut-out Measurements: 120mm / 4 3/4" x 120mm / 4 3/4"

Upon Request: Unique Ceiling Thickness **ELECTRICAL** 

ELECTRICAL
Lamp Type: LED (Zhaga Standard)
Input Wattage (W): 16.5
Total Output Wattage (W): 14.7
Dimming: Dali Dimming
Driver Included: No
Driver Location: Recessed Housing
Driver Type: Constant Current - 120Vac
Driver Class: Class 2
Housing: See Components
Input Voltage (V): 120
Constant Current (MA): 350

Constant Current (MA): 350	
LED	
Number of LEDs: 1	
Max. Delivered Lumen (lm): 770	
Nominal Lumen (lm): 1140	
CRI: >90 CRI	
Lamp Life (hrs): 50000	
Upon Request: RGB-W Tunable White Special Color Temperature Special LED	

#### OPTICAL

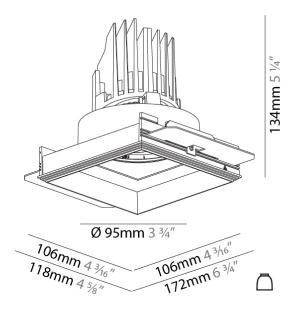
Reflector°: 20 / 40 / 60

Adjustability: Rotational 355°; Tilt 30° Upon Request: Special Beam Angles

RATINGS AND CERTIFICATIONS 382, F416-247-9319, www.zaneen.com

**PROJECT** TYPE SPECIFIER QUANTITY DATE







Page 3/8

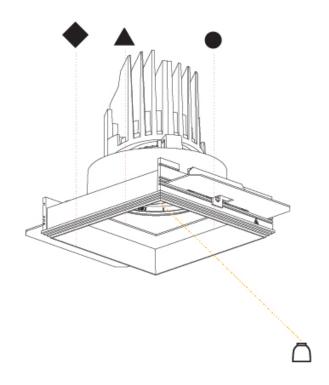


## **BIONIQ SQUARE ADJUSTABLE COMFORT**

**TRIMLESS** 

A35531-

ROJECT	
YPE	_
PECIFIER	_
UANTITY	_
ATE	_







### **BIONIQ SQUARE DEEP COMFORT TRIMLESS**

A35533	-	-	-	-
base number	Finishes	Finishes	Ceiling	Reflector

1.To build a product code in our configurator select the specify button on the base model # product page

2. To build a manual product code on this datasheet choose from the options listed below in blue font and add the suffix to the base model #

#### **GENERAL**

Series: Bioniq	
Subseries: Bioniq Square Deep Comfort	
Brand: Prolicht	
Division: Architectural	
Mounting Type: Trimless	
Mounting Location: Ceiling	
Subcategory: Downlight	

Mounting Location: Ceiling
Subcategory: Downlight
PHYSICAL
Shape: Square
Length (mm): 106
Length (in): 4 <sup>3</sup> / <sub>16</sub>
Width (mm): 106
Width (in): 4 <sup>3</sup> / <sub>16</sub>
Height (mm): 150
Height (in): 5 1/8
Ceiling Thickness (mm): 10 / 12.5 / 15 / 25
Ceiling Thickness (in): 3/8 or 1/2 or 9/16 or 1
Min. Recessing Depth (mm): 170
Min. Recessing Depth (in): 6 11/16
Light Distribution: Downlight
Weight (kg): 0.769
Weight (lbs): 1.69

Fixture Finish: SSR / BKV / CWI / CRY / HAB / LAG / UFT / ITA / RUA / RUR / MIC / FTG / MYG / TWT / LOD / PUS / FRO / FUP / KIA / POP / BLS / SPG / MEY / GOH / GUM / CHC / COM / ABZ / JAG / OBR / MOS / ROR

Fixture Material: Aluminum Die Cast

Cut-out Measurements: 120mm / 4 3/4" x 120mm / 4 3/4"

Upon Request: Unique Ceiling Thickness

#### **ELECTRICAL**

Lamp Type: LED (Zhaga Standard)
Input Wattage (W): 16.5
Total Output Wattage (W): 14.7
Dimming: Dali Dimming
Driver Included: No
Driver Location: Recessed Housing
Driver Type: Constant Current - 120Vac
Driver Class: Class 2
Housing: See Components
Input Voltage (V): 120
Constant Current (MA): 350

LED

Constant Current (MA): 350

LED

Number of LEDs: 1

Max. Delivered Lumen (lm): 770

Nominal Lumen (lm): 1140

CRI: >90 CRI

Lamp Life (hrs): 50000

Upon Request: RGB-W Tunable White Special Color Temperature Special LED


#### OPTICAL

Reflector°: 20 / 40 / 60

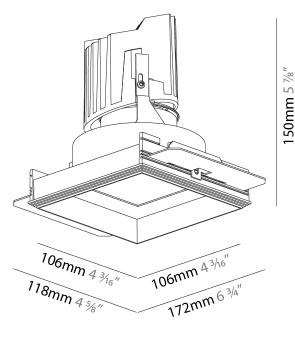
Upon Request: Special Beam Angles

#### RATINGS AND CERTIFICATIONS

Certified By: Certified for North American Standards











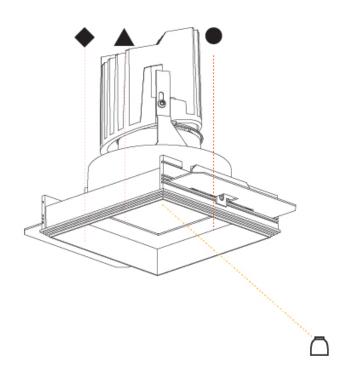
Page 5/8



## **BIONIQ SQUARE DEEP COMFORT TRIMLESS**

A35533-

PROJECT	
ТУРЕ	
SPECIFIER	
QUANTITY	
DATE	







### **BIONIQ**

PROJECT	
TYPE	
SPECIFIER	
QUANTITY	
DATE	

#### **Fixture Finish**



Digital: Not all screens are calibrated the same, and therefore, colors will appear differently betwee Physical: When texture is involved, there will be variations in color, character and tone within a pro **Gun Metal:** No Gun Metal finish is alike. It combines a mixture of transparent and black color particles



and between product families.



## **BIONIQ**

PROJECT
ТҮРЕ
SPECIFIER
QUANTITY
DATE

### **LEGEND**

T T	Vari		a N.S.		special LED (upon request) PGP_PGPW_tunable
<u></u>	floor-mounted	Á	pivotable	⊛	special LED (upon request) RGB, RGBW, tunable, gold+, meat+, art+, fashion+
7	wall and ceiling: recessed and surface mounted	S	rotating	0	warm dim / natural dimming LED
$\uparrow$	ceiling-mounted and wall-mounted	Œ	illuminate tilted	0	rechargeable battery powered
$\rightarrow$	wall-mounted	I	color of suspension cable	THESE	fixture with natural vivid LED (upon request)
Y	omni-directional light distribution	<b>←</b>	length of suspension cable	CRI	color rendering index
	direct light distribution		reflector degree selection	(K)	color temperature
	direct/indirect light distribution	s s	super spot	LM	lumen (luminous flux)
Y	indirect light distribution	*	lens	₩)	efficacy (lumens per watt)
	asymmetric light distribution	8	lens pack	UGR	Unified Glare Rating (UGR) range from 5-40
	aura light distribution	0	shine ring	*	marine grade (AISI 316 stainless steel)
R	round wall or ceiling cut-out	0	integrated shine ring with diffuser	3	walk on
Z)	square wall or ceiling cut-out	Ġ	free individual colors 01-29	<b>②</b>	drive on
4	the supplied jig specifies the cutout dimensions	C	individual colors: 00 (free of charge), 01-25 (extra charge)	DSC	Dark Sky Compliance
<b>□</b> +,+	minimum distance (meters) lamp - object	<b>♦</b>	luminaire part to be colored (F1)	Ġ	Americans with Disabilities Act (less than 4" off the wall located between 27"-84" from floor)
$\hat{\perp}$	recessed depth	lack	luminaire part to be colored (F2)		lamp protected against explosion
1	ceiling thickness in mm	•	luminaire part to be colored (F3)		blown glass using traditional methods by master glass blower
1	ceiling thickness selection		luminaire part to be colored (F4)	<b>(</b> )	acoustic material
	dimmable DP (phase), DV (0-10V), DD (dali), DS (step-dim)	•	luminaire part to be colored (F5)		protection class I, protection insulation
<u>جه</u>	included or excluded LED driver/transformer/ control gear	•	color of 3-circuit adaptor		protection class II, protection insulation
8	separately switchable	$\odot$	indirect diffuser	. <b>(II</b> )	ETL Certified to UL and CSA Standards
<b>9</b>	sensor	O	direct diffuser	ւ <b>Մ</b> ) ու	UL Certified to UL and CSA Standards
	remote control	$\oplus$	ball-proof (upon request)	<b>(1)</b>	CSA Certified to UL and CSA Standards
9	available upon request	0	accessory	<b>(Z</b> )	Certified for North American Standards

#### **IP RATING**

IP20	protected against ingress of solid bodies greater than 12.5mm (finger)
IP33	protected against ingress of solid bodies greater than 2.5mm protected against sprays of water up to 60 degrees from the vertical (rain)
IP40	protected against ingress of solid bodies greater than 1mm (wire) no protection against the ingress of moisture
IP43	protected against ingress of solid bodies greater than 1mm (wire) protected against sprays of water up to 60 degrees from the vertical (rain)
IP44	protected against ingress of solid bodies greater than 1mm (wire) protected against water splashed from all directions
IP54	protected against limited ingress of dust (wet rooms/covered outdoor areas) protected against water splashed from all directions
IP65	protected against ingress of dust protected against jets of water
IP66	protected against ingress of dust protected against powerful jets of water or heavy seas
IP67	protected against ingress of dust protected against immersion of water between 15cm - 1m for 30 minutes
IP68	protected against ingress of dust protected against immersion of water under pressure for long periods

#### **IK RATING**

above the surface)

IK03	protected against 0.35 joules impact (equivalent to 0.25kg mass dropped from 140mm above the surface)
IK04	protected against 0.5 joules impact (equivalent to 0.25kg mass dropped from 200mm above the surface)
IK05	protected against 0.7 joules impact (equivalent to 0.25kg mass dropped from 280mm above the surface)
IK06	protected against 1 joules impact (equivalent to 0.25kg mass dropped from 400mm above the surface)
IK07	protected against 2 joules impact (equivalent to 0.5kg mass dropped from 400mm above the surface)
IKOB	protected against 5 joules impact (equivalent to 1.7kg mass dropped from 300mm above the surface)
IK09	protected against 10 joules impact (equivalent to 5.0kg mass dropped from 200mm above the surface)
IK10	protected against 20 joules impact (equivalent to 5.0kg mass dropped from 400mm above the surface) $$

protected against 0.14 joules impact (equivalent to 0.25kg mass dropped from 56mm

protected against 0.2 joules impact (equivalent to 0.25kg mass dropped from 80mm above the surface)  $\,$